

Board Meeting

May 8, 2025 Cookeville, Tennessee



TVA Board Committee Chairs

Audit, Risk, and Cybersecurity

Acting – Director Wade White

External Stakeholders and Regulation

Chair Bill Renick

Finance, Rates, and Portfolio

Director Wade White

Operations and Nuclear Oversight

Director Bobby Klein

People and Governance

Director Beth Geer



Board Meeting

May 8, 2025 Cookeville, Tennessee



Finance, Rates, and Portfolio Committee

Wade White, Chair



Financial Update

Tom Rice Senior Vice President and Chief Financial Officer

May 8, 2025



Q2 Fiscal Year 2025

- ▶ Net Income was \$335 million favorable to budget
- Cash Flow from Operating Activities was \$383 million favorable to budget
- ► Total Financing Obligations (TFO) were \$938 million favorable to budget

Sales and Revenue

Power sales 4% higher driven by an increase in demand and weather

	FYTD25						FYTD24			
	Actual		Budget	Var	iance		Actual	'2	5 v '24	
Power Sales (GWh)	80,776		78,900		1,876		77,971		2,805	
Total Operating Revenues (\$ millions)	\$ 6,452	\$	5,953	\$	499	\$	5,919	\$	533	
Base Revenue	4,473		4,274		199		4,111		362	
Fuel Cost Recovery	1,879		1,594		285		1,712		167	
Average Base Rate (¢/kWh)	5.6		5.4		0.2		5.3		0.3	
Average Fuel Rate	2.3		2.0		0.3		2.2		0.1	
Total Effective Rate*	7.9		7.4		0.5		7.5		0.4	

Calculations may be impacted by rounding

Total Degree Days



^{*}Excludes other revenue and off-system sales impact; total effective rate numbers based on unrounded base and fuel rates

Q2 Summary Income Statement

	FYTD25					FYTD24		
\$ million		Actual	Budget	Variance		Actual	'25 v '24	
Base Revenue	\$	4,473 \$	4,274 \$	199	\$	4,111	\$ 362	
Fuel Revenue		1,879	1,594	285		1,712	167	
Other Revenue*		100	85	15		96	4	
Total Operating Revenue		6,452	5,953	499		5,919	533	
Fuel & Purchased Power		2,051	1,852	199		1,868	183	
Total O&M		1,849	1,854	(5)		1,756	93	
Taxes, Depreciation, Other		1,446	1,448	(2)		1,333	113	
Interest Expense		573	601	(28)		528	45	
Net Income (Loss)	\$	533 \$	198 \$	335	\$	434	\$ 99	

^{*} Includes off-system sales and pre-commercial operations

Q2 Summary Cash Flow

\$ million	FYTD25				FYTD24		
Net Cash Provided by / (Used in)	Actual	Budget	Variance		Actual	'25 v '24	
Operating Activities	\$ 1,461 \$	1,078 \$	383	\$	1,431 \$	30	
Investing Activities	(2,582)	(2,947)	365		(1,772)	(810)	
Financing Activities	1,145	1,869	(724)		348	797	
Net Change in Cash	\$ 24 \$	— \$	24	\$	7 \$	17	
Beginning Debt and Financing Obligations	\$ 21,203 \$	21,434 \$	(231)	\$	20,525 \$	678	
Change in Debt and Financing Obligations	1,213 \$	1,920 \$	(707)		369	844	
Ending Debt and Financing Obligations	\$ 22,416 \$	23,354 \$	(938)	\$	20,894 \$	1,522	

Q2 Summary and Updates

- Maintaining financial health and discipline
- Capital plan on track
- Cost Optimization Initiative to reduce planned costs
- Higher sales and revenue due to increasing demand
- Operating cash flow remains strong

Finance, Rates, and Portfolio Committee

Wade White, Chair



Audit, Risk, and Cybersecurity Committee

Beth Geer, Chair



People and Governance Committee

Beth Geer, Chair



External Stakeholders and Regulation Committee

Bill Renick, Chair



Operations and Nuclear Oversight Committee

Bobby Klein, Chair



OperationsQuarterly Update


Bryan Williams
Senior Vice President, Generation Projects & Fleet Services

May 8, 2025



Operations Update


Johnsonville Aeroderivative Combustion Turbines





Operations Update

Shawnee Selective Catalytic Reduction






Units 2, 3, 7, & 8

Operations Update

Hydro Life Extension Projects



Turbines at Chickamauga Dam



Fort Loudoun Unit 2 turbine boring bar

Operations and Nuclear Oversight Committee

Bobby Klein, Chair



Nuclear Quarterly Update

Tim Rausch
Executive Vice President & Chief Nuclear Officer

May 8, 2025



Operations and Nuclear Oversight Committee

Bobby Klein, Chair



President's Report

Don Moul
President and CEO

May 8, 2025



Cookeville Snapshot

This area has added approximately 8,600 people and 700 jobs in the past five years





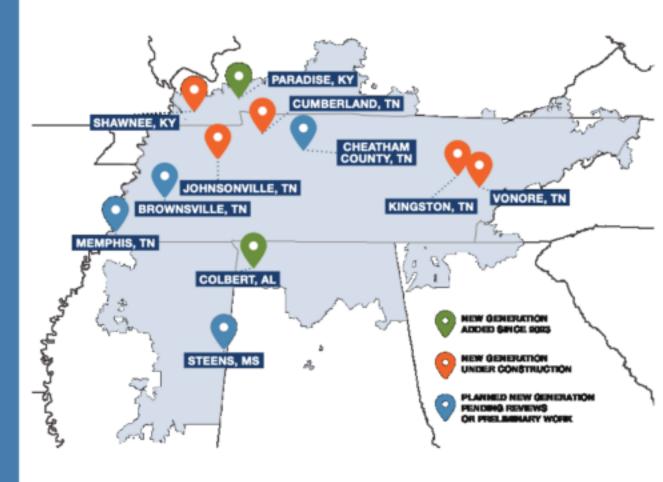


Growth Demands Power

Rising energy needs underscore the urgency of TVA's mission

Powering New Generation

A slate of construction projects will add flexible, dispatchable gas generation





Building for the Future

One of the largest capital expansion projects in our agency's history



A Stronger Grid

Investing billions of dollars to improve resiliency, efficiency, and expand capacity

Investing in SMRs

TVA is a national leader in pursuing advanced energy technologies





Local Power Companies

Partnering to engage new and expanding companies to meet their load needs

Economic Growth

More than \$45.9 billion in capital investment has come here in the past five years





Financial Stewardship

Delivering maximum value through disciplined investment and optimization

No Pause Button

TVA remains committed to growth, service, and shared prosperity



President's Report

Don Moul
President and CEO

May 8, 2025





Board Meeting

May 8, 2025

Cookeville, Tennessee



TOMORROW TOGETHER

TENNESSEE VALLEY AUTHORITY